## Choice 5-Note Altered and Overtone Dominants (Root on Top) from Half-Whole [Diminished] Scale

Ted Greene, 1986-04-29 through 1986-05-03 (4-part series)

Please refer to the "5-Note Chord Voicings – A Brief Explanation" page for more information, definitions of numbers, symbols, and other comments.

Text for page 1, 1986-04-29 Also check <sup>ø</sup>7's, m7+'s, <sup>Δ</sup>7's Root on Top – D7's Row 1, grid 1: (1) 7b9#9 no5 Row 1, grid 6: (1) D13b9no3 (down 3 frets from C7<sup>o</sup> p.1), Regular and Bach arpeggio. Row 1, grid 8: Delay Row 1, grid 9: 6-noter Row 2, grid 3: For higher keys Row 2, grid 8: (3) D7#9b9 no3. 6-noter Row 4, grid 1: (4) D13b9#9 no3,5. 6-noter Row 4, grid 6: (4) D7/6 #11 no3 (down 3 frets) Row 4, grid 8: (4) D(7)b9#9b5 Row 4, grids 9 & 10: 6-noter Row 5, grid 5: (5) D7b9b5 (Ab7#11) Row 5, grid 8: Add C Row 7, grid 8: (5) D7#11 (6 frets higher or lower) Row 9, grid 3: 6-noter Row 10, grid 3: For higher keys

Text for page 2, 1986-04-30

## Still Root on Top

- Row 1, grid 1: (6) D7b9
- Row 1, grid 2: Right-hand
- Row 1, grid 4: 3 and 15 [for fret number for top fret position]
- Row 2, grid 5: In higher keys
- Row 3, grid 2: Do in higher keys
- Row 3, grid 6: (7) D13b9 no5
- Row 3, grid 9: [Play note on 6th string as normal or as harmonic]
- Row 3, grid 10: Bach arpeggio and regular
- Row 4, grid 9: For higher keys
- Row 5, grids 5 & 6: Higher....
- Row 6, grid 1: Up 3 frets (7) D(7)b9#9
- Row 7, grid 1: Higher
- Row 7, grid 5: (8) D7b9#11 no3. [note on strings 1: play normal or as X (played after dot). Note on string 2, play normal or as X by itself without 1st string note.]

Row 7, grid 9: In lower Row 8, grid 4: D(7)b9#11 (down 6 frets). [Play note on 5th string as normal or as harmonic] Row 9, grid 2: Higher Row 9, grid 5: Right-hand Row 9, grid 8: 6-noter

Text for page 3, 1986-05-03

## Root on Top

Row 1, grid 1: (9) D13b9#11 no3,5 Row 1, grid 5: Bach arpeggio and regular Row 2, grid 1: (9) plus F# Row 2, grid 5: In higher keys Row 3, grids 1 & 2: (9) D13b9#9 no5,b7, up 3 frets. In high, but not this high. Row 3, grid 5: (10) D7#9b5 Row 4, grid 8: (10) D13b9#9 (no 3,b7) Row 6, grid 1: (10) D7/6#1 no5 Row 7, grid 8: Harmonics Row 8, grid 4: (11) D7#9 Row 8, grid 4: (11) D7#9 Row 8, grid 5: Where appropriate [referring to the harmonics on strings 6 & 5] Row 10, grid 5: (11) D13b9 no b7

## Text for page 4, 1986-05-03

 Root on Top
 (11) continued (D13b9 nob7)

 Row 3, grid 1:
 (12) D13#9 no5

 Row 3, grid 5:
 Higher

 Row 3, grid 5:
 Higher

 Row 3, grid 7-9:
 Higher

 Row 3, grid 10:
 Lower

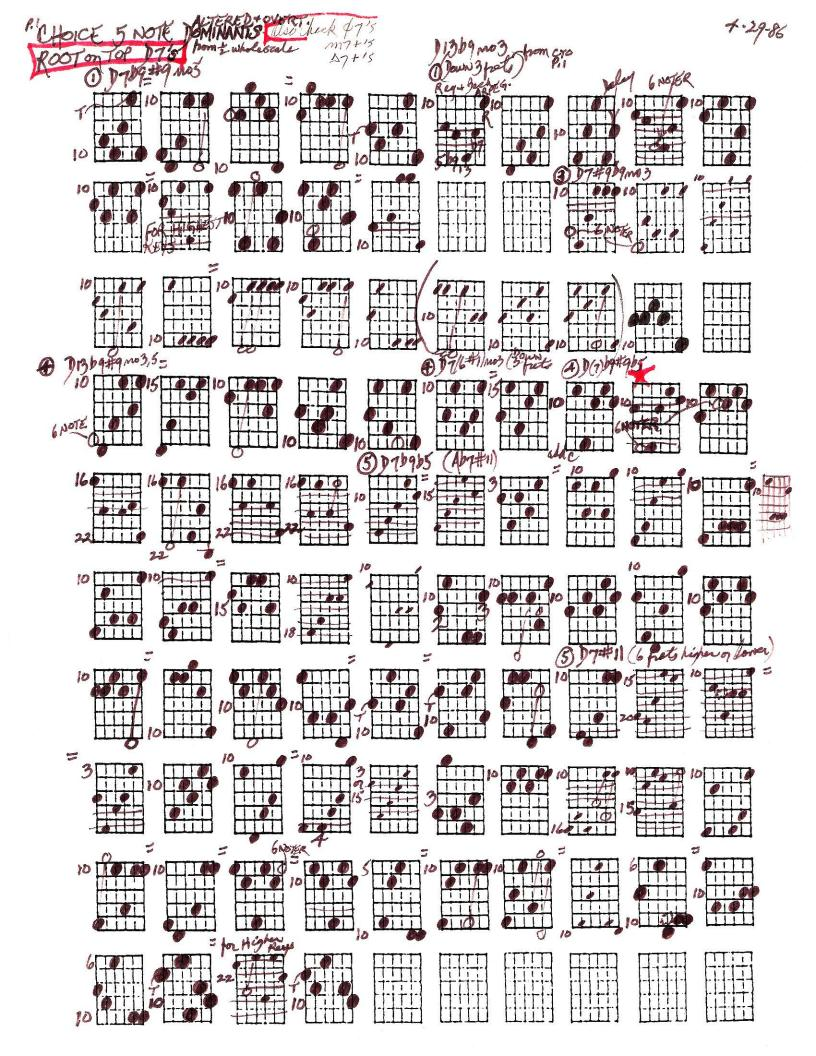
 Row 4, grid 1:
 (12) D13b9#11 no3,b7

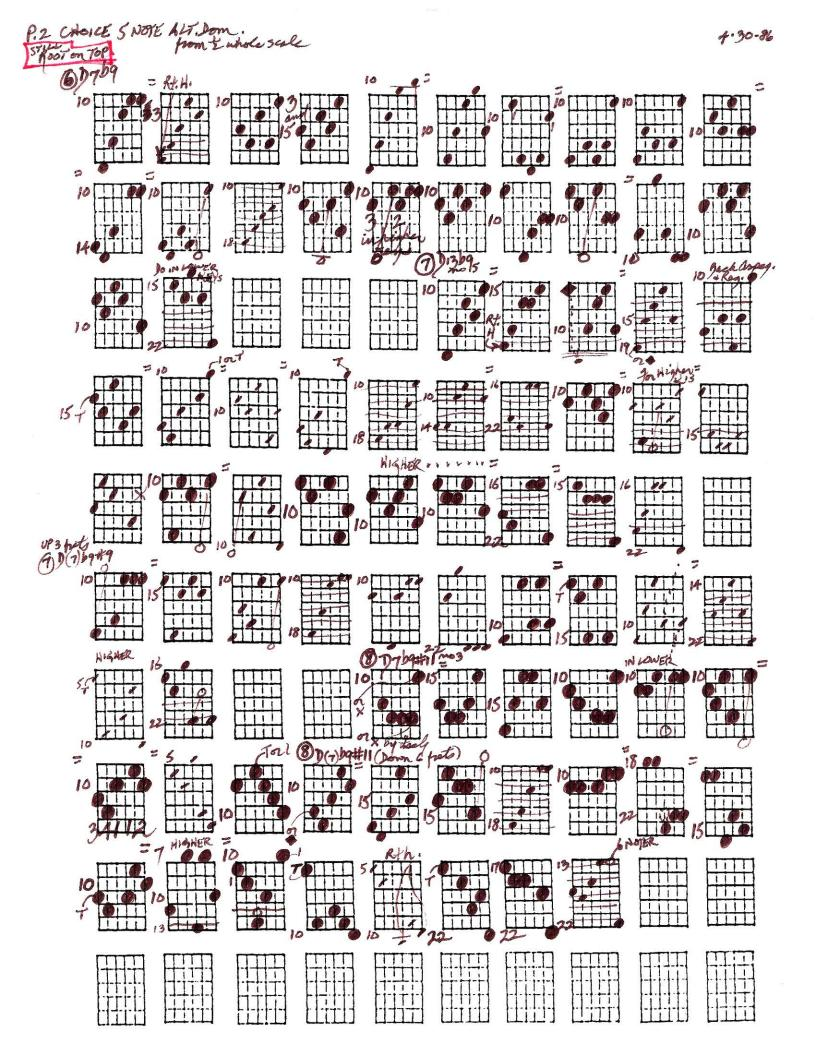
 Row 4, grid 3:
 To [next grid]

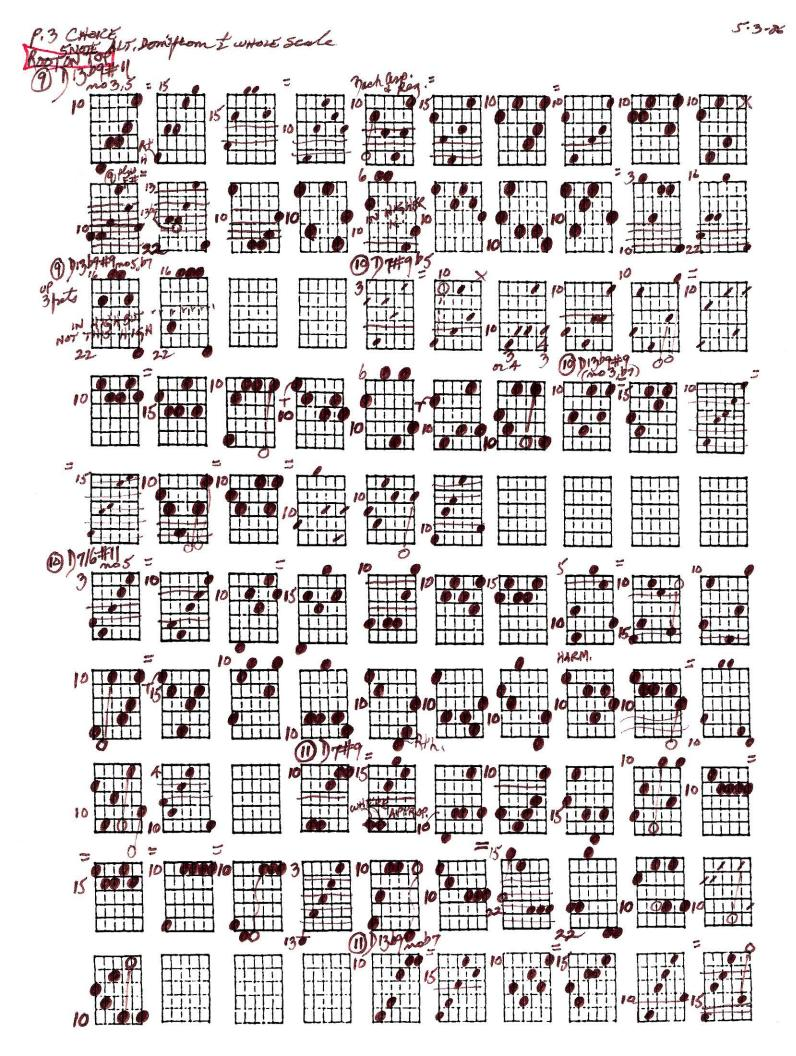
 Row 5, grid 2:
 (12) D(7)b9#9#11 no3,b7, Down 3

 Row 5, grid 7-9:
 Lower

 Row 6, grid 1:
 (13) D13b9#11 no5,b7, 3 frets down.







(1) CONTINUES (VI369 Moby) =									17. 5 <b>-</b> 3-86
				HIGHER					
12 mos 10 1									
B)(1) bq # q# 11 no 3 17 3 mets logo									
(3) D13bq#11 5-557									
			<u>H</u> HH						